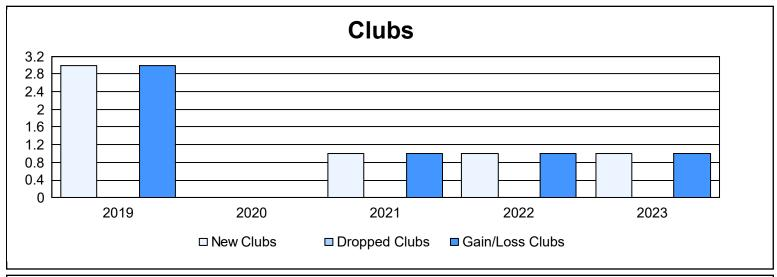
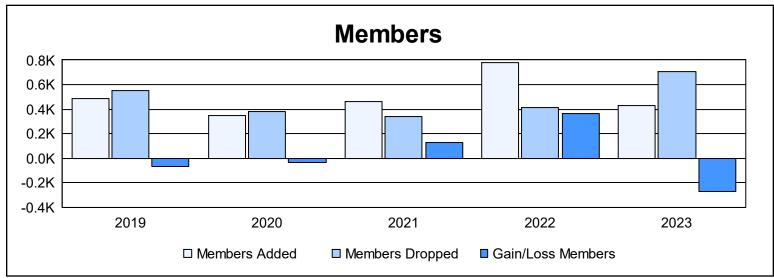
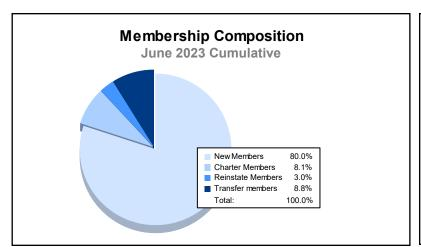
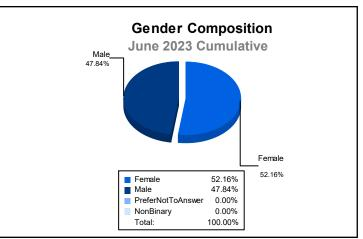
District 300A 3 As of June 2023 Cumulative

Year	New Clubs	Dropped Clubs	Gain/ Loss Clubs	New Members	Charter Members	Reinstate Members	Transfer Members	Total Member Added	Total Members Dropped	Gain/ Loss Members
2018-2019	3	0	3	330	102	35	22	489	553	-64
2019-2020	0	0	0	316	4	14	14	348	382	-34
2020-2021	1	0	1	389	34	18	22	463	339	124
2021-2022	1	0	1	716	32	13	18	779	412	367
2022-2023	1	0	1	345	35	13	38	431	704	-273
Average	1	0	1	419	41	19	23	502	478	24









MBR0065 Page 2 of 2 5/10/2024 0:29:30PM